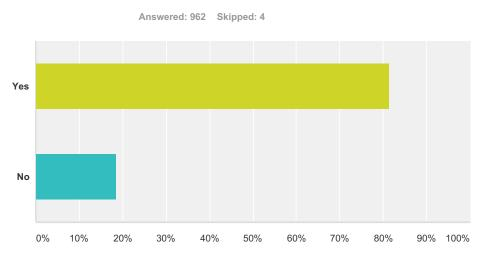
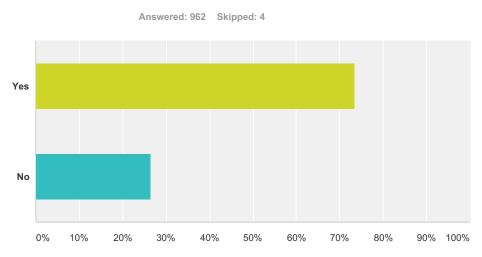
Q1 Do you live in Maryland?



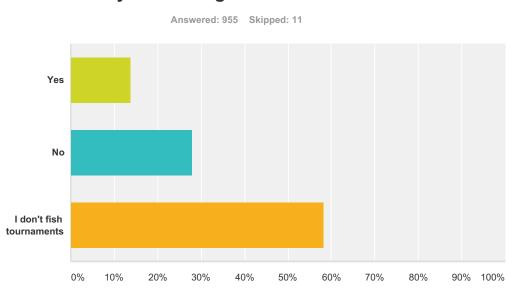
Answer Choices	Responses	
Yes	81.50%	784
No	18.50%	178
Total		962

Q2 Did you target black bass (largemouth bass or smallmouth bass) in the past 3 years?



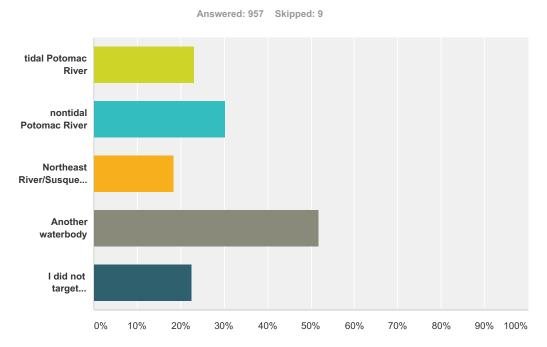
Answer Choices	Responses	
Yes	73.49%	707
No	26.51%	255
Total		962

Q3 Did you target black bass (largemouth bass or smallmouth bass) in the past 3 years during a tournament?

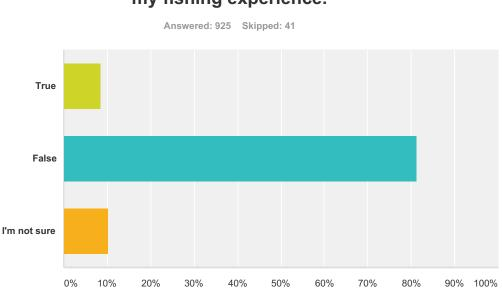


Answer Choices	Responses
Yes	13.72% 131
No	28.06% 268
I don't fish tournaments	58.22% 556
Total	955

Q4 Where did you target largemouth bass or smallmouth bass in the past 3 years? (Check all that apply)

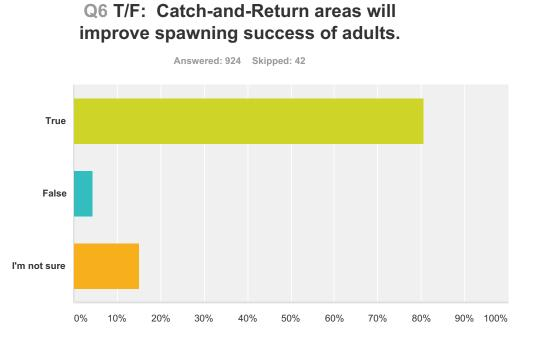


Answer Choices		Responses	
tidal Potomac River	23.09%	221	
nontidal Potomac River	30.30%	290	
Northeast River/Susquehanna River/Susquehanna Flats	18.29%	175	
Another waterbody	51.83%	496	
I did not target largemouth bass or smallmouth bass in the past 3 years	22.57%	216	
Total Respondents: 957			



Q5 T/F: Catch-and-Return areas will harm my fishing experience.

Answer Choices	Responses
True	8.54% 75
False	81.19% 75 ⁻
I'm not sure	10.27% 95
Total	925

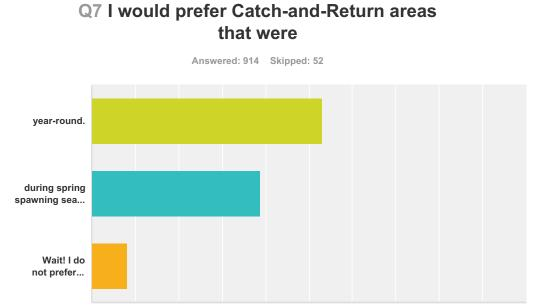


0%

10%

20%

30%



Answer ChoicesResponsesyear-round.53.06%485during spring spawning season only.38.84%355Wait! I do not prefer catch-and-return areas.8.10%74Total9191

40%

50%

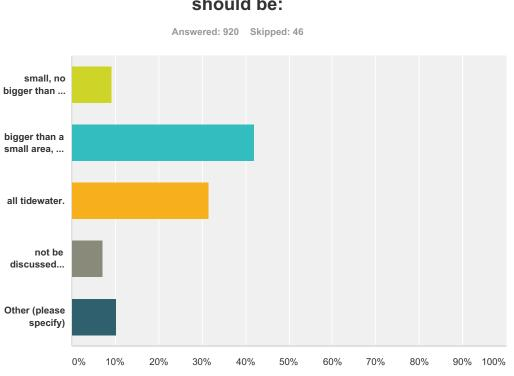
60%

70%

80%

90% 100%

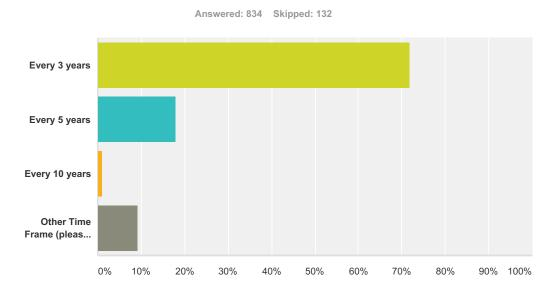
7 / 12



Q8 The size of a Catch-and-Return area should be:

Answer Choices		
small, no bigger than a cove or an embayment.	9.24%	85
bigger than a small area, but not bigger than a stream or small river.	41.96%	386
all tidewater.	31.52%	290
not be discussed because I don't want catch-and-return areas.	7.07%	65
Other (please specify)	10.22%	94
Total		920

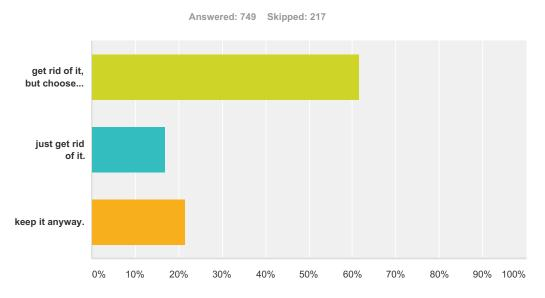
Q9 How often should Catch-and-Return areas be evaluated?



Answer Choices	Responses	
Every 3 years	71.82%	599
Every 5 years	17.87%	149
Every 10 years	1.08%	9
Other Time Frame (please specify)	9.23%	77
Total		834

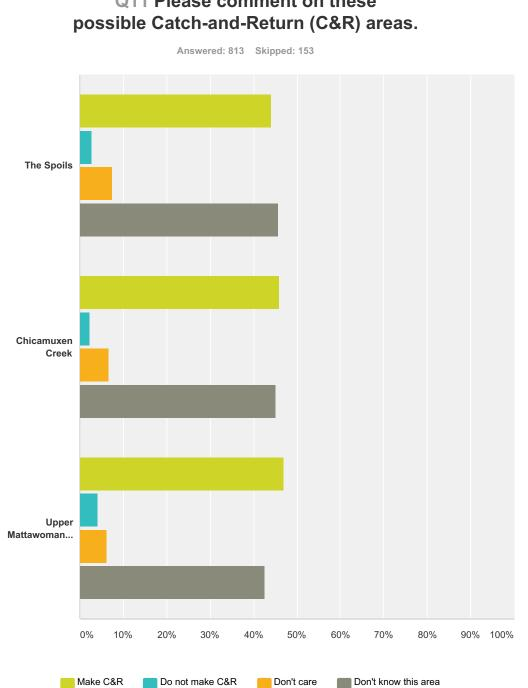
9 / 12

Q10 If a Catch-and-Return area fails to achieve objectives, then



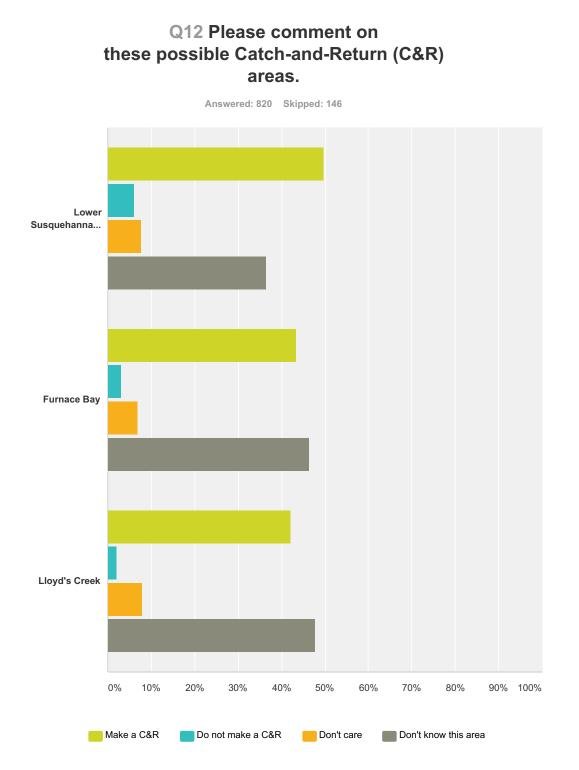
Answer Choices	Responses	
get rid of it, but choose another one.	61.68%	462
just get rid of it.	16.82%	126
keep it anyway.	21.50%	161
Total		749

10 / 12



Q11 Please comment on these possible Catch-and-Return (C&R) areas.				
Answered: 813	Skipped: 153			

	Make C&R	Do not make C&R	Don't care	Don't know this area	Total
The Spoils	44.06%	2.72%	7.43%	45.79%	
	356	22	60	370	808
Chicamuxen Creek	45.93%	2.35%	6.67%	45.06%	
	372	19	54	365	810
Upper Mattawoman Creek	46.92%	4.19%	6.28%	42.61%	
	381	34	51	346	812



	Make a C&R	Do not make a C&R	Don't care	Don't know this area	Total
Lower Susquehanna River	49.76%	6.11%	7.70%	36.43%	
	407	50	63	298	818
Furnace Bay	43.38%	3.19%	6.99%	46.45%	
	354	26	57	379	816
Lloyd's Creek	42.16%	2.08%	7.97%	47.79%	
	344	17	65	390	816